



Tel:+66-650981716 E-mail: salesl@chalaatmirror.com www.chalaatmirror.com

Add: 88/26-28 Moo 23 Tombol Bangpleeyai, Amphur Bangplee, Samutprakan 10540 Thailand



Mirror cabinet



LET686G

- Mirror cabinet
- Input Voltage:AC110V, 60Hz;AC220-240V,50Hz
- Rated Power: 15W
- High Grade Aluminum Alloy Body/Wood Body
- 4mm silver mirror
- Energy efficient SMD LED
- Touch sensor switch
- Built-in electronic LED driver approved by UL
- Size: 27"x27.5"x6" (686x700x150mm), can be customized
- Anit-frog is optional(16W)
- Wall mounted installation







Touch switch

Anti-fog





Mirror cabinet



LET762G1

- Mirror cabinet
- Input Voltage:AC110V, 60Hz;AC220-240V,50Hz
- Rated Power: 24W
- High Grade Aluminum Alloy Body/Wood Body
- 4mm silver mirror
- Energy efficient SMD LED
- Touch sensor switch
- Built-in electronic LED driver approved by UL
- Size: 30''×27.5''×6'' (762×700×150mm), can be customized
- Anit-frog is optional(16W)
- Wall mounted installation







Touch switch

ch Anti-fog





Mirror cabinet



LET762G2

- Mirror cabinet
- Input Voltage:AC110V, 60Hz;AC220-240V,50Hz
- Rated Power:24W
- High Grade Aluminum Alloy Body/Wood Body
- 4mm silver mirror
- Energy efficient SMD LED
- Touch sensor switch
- Built-in electronic LED driver approved by UL
- Size:30"x34"x6" (765x964x150mm),
 can be customized
- Anit-frog is optional(16W)
- Wall mounted installation







Anti-fog

Touch switch





Mirror cabinet



LET838G

- Mirror cabinet
- Input Voltage:AC110V, 60Hz;AC220-240V,50Hz
- Rated Power: 30W
- High Grade Aluminum Alloy Body/Wood Body
- 4mm silver mirror
- Energy efficient SMD LED
- Touch sensor switch
- Built-in electronic LED driver approved by UL
- Size:33''x27.5''x6'' (838x700x150mm), can be customized
- Anit-frog is optional(16W)
- Wall mounted installation







Touch switch

vitch Anti-fog








LET914G1

- Mirror cabinet
- Input Voltage:AC110V, 60Hz;AC220-240V,50Hz
- Rated Power:15W
- High Grade Aluminum Alloy Body/Wood Body
- 4mm silver mirror
- Energy efficient SMD LED
- Touch sensor switch
- Built-in electronic LED driver approved by UL
- Size: 36''x34''x6'' (914x864x150 mm), can be customized
- Anit-frog is optional(16W)
- Wall mounted installation







(555



Mirror cabinet



LET914G2

- Mirror cabinet
- Input Voltage:AC110V, 60Hz;AC220-240V,50Hz
- Rated Power: 15W
- High Grade Aluminum Alloy Body/Wood Body
- 4mm silver mirror
- Energy efficient SMD LED
- Touch sensor switch
- Built-in electronic LED driver approved by UL
- Size: 36''x27.5''x6'' (914x700x150 mm), can be customized
- Anit-frog is optional(16W)
- Wall mounted installation









LET990G

- Mirror cabinet
- Input Voltage:AC110V, 60Hz;AC220-240V,50Hz
- Rated Power: 36W
- High Grade Aluminum Alloy Body/Wood Body
- 4mm silver mirror
- Energy efficient SMD LED
- Touch sensor switch
- Built-in electronic LED driver approved by UL
- Size: 39"x27.5"x6" (990x700x150 mm), can be customized
- Anit-frog is optional(16W)
- Wall mounted installation





2700K



Anti-fog

Touch switch

5% 100%

6500K



Mirror cabinet



LET1070G

- Mirror cabinet
- Input Voltage:AC110V, 60Hz;AC220-240V,50Hz
- Rated Power: 30W
- High Grade Aluminum Alloy Body/Wood Body
- 4mm silver mirror
- Energy efficient SMD LED
- Touch sensor switch
- Built-in electronic LED driver approved by UL
- Size: 42''x27.5''x6'' (1070x700x150 mm), can be customized
- Anit-frog is optional(16W)
- Wall mounted installation







Touch switch

Anti-fog








LET1070GJ

- Mirror cabinet
- Input Voltage:AC110V, 60Hz;AC220-240V,50Hz
- Rated Power: 12W
- High Grade Aluminum Alloy Body/Wood Body
- 4mm silver mirror
- Energy efficient SMD LED
- 24G microwave
- Size: 42''x27.5''x6'' (1070x700x150 mm), can be customized
- Wall mounted installation










LET762GJ

- Mirror cabinet
- Input Voltage:AC110V, 60Hz;AC220-240V,50Hz
- Rated Power: 8W
- High Grade Aluminum Alloy Body/Wood Body
- 4mm silver mirror
- Energy efficient SMD LED
- 24G microwave
- Size: 30"x27.5"x6" (765x700x150 mm),
 can be customized
- Wall mounted installation












ain Grey

White



LET500M1

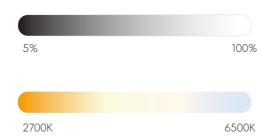
- Mirror cabinet door
- Input Voltage:AC110V, 60Hz;AC220-240V,50Hz
- Rated Power: 15W
- 4mm silver mirror
- Energy efficient SMD LED
- Touch sensor switch
- Built-in electronic LED driver approved by UL
- Size: 19.7"x27.5" (500x700 mm)
- Anit-frog is optional
- Wall mounted installation







Touch switch Anti-fog



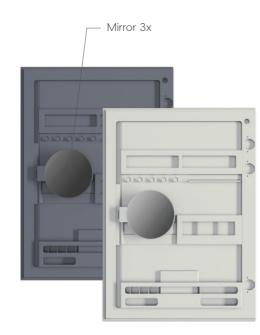


Mirror cabinet door



LET500M0

- Mirror cabinet door
- Plastic
- 4mm silver mirror
- Size: 19.7''x27.5'' (500x700 mm)








LET550M1

- Mirror cabinet door
- Input Voltage:AC110V, 60Hz;AC220-240V,50Hz
- Rated Power: 15W
- 4mm silver mirror
- Energy efficient SMD LED
- Touch sensor switch
- Built-in electronic LED driver approved by UL
- Size: 21.6"x27.5" (550x700 mm)
- Anit-frog is optional
- Wall mounted installation







Touch switch

Anti-fog

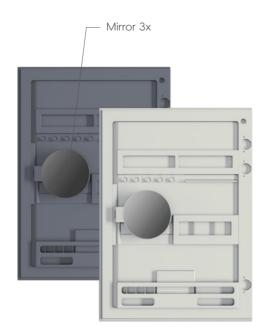






LET550M0

- Mirror cabinet door
- Plastic
- 4mm silver mirror
- Size: 21.6"x27.5" (550x700 mm),








LET300M

- Mirror cabinet door
- Input Voltage:AC110V, 60Hz;AC220-240V,50Hz
- Plastic
- 4mm silver mirror
- Size: 11.8"x27.5" (300x700 mm), can be customized
- Wall mounted installation





Mirror cabinet door



LET16J

- Rechargeable/Type-C interface
- Mirror 3x
- Plastic
- Touch sensor switch
- 4mm silver mirror
- Energy efficient SMD LED
- Size: 0.63" (Φ16 mm), can be customized
- Plug-in installation





Type-C interface

